



Spec No.: DS30-2000-147Effective Date: 12/01/2011

Revision: B

LITE-ON DCC

RELEASE

BNS-OD-FC001/A4

LITEON

LITE-ON TECHNOLOGY CORPORATION

Property of Lite-On Only

FEATURES

- *0.56 INCH (14.22 mm) DIGIT HEIGHT.
- *CONTINUOUS UNIFORM SEGMENTS.
- *LOW POWER REQUIREMENT.
- *EXCELLENT CHARACTERS APPEARANCE.
- *HIGH BRIGHTNESS & HIGH CONTRAST.
- *WIDE VIEWING ANGLE.
- * SOLID STATE RELIABILITY.
- *CATEGORIZED FOR LUMINOUS INTENSITY.

DESCRIPTION

The LTD-5721AJS is a 0.56 inch (14.22 mm) height digit display. The device utilizes AlInGaP yellow LED chips which are made from AlInGaP on a non-transparent GaAs substrate, and have light gray face and white segment color.

This low current seven-segment display is designed to perform under low power consumption. It is tested and selected for it's excellent low current characteristics. It can be driven in low current condition and the segments are matched. This driving current as low as 1mA per segment is applicable.

DEVICE

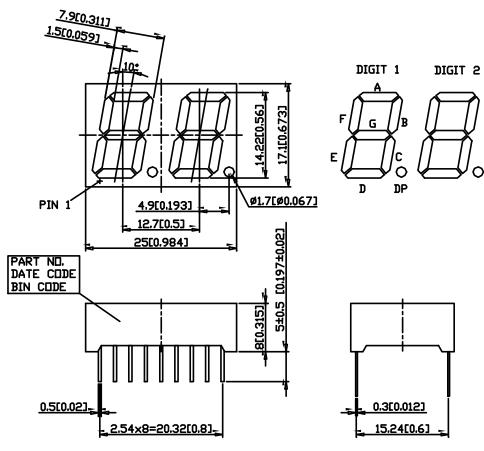
PART NO	DESCRIPTION				
AlInGaP YELLOW	Common Anode				
LTD-5721AJS	Rt. Hand Decimal				

PART NO.: LTD-5721AJS PAGE: 1 of 5

LITE-ON TECHNOLOGY CORPORATION

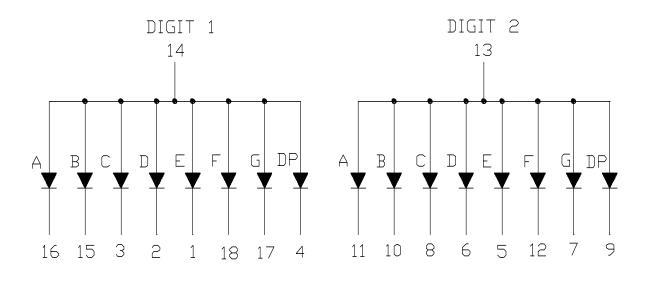
Property of Lite-On Only

PACKAGE DIMENSIONS



NOTES: All dimensions are in millimeters. Tolerances are ± 0.25 mm(0.01") unless otherwise noted.

INTERNAL CIRCUIT DIAGRAM



PART NO.: LTD-5721AJS PAGE: 2 of 5



LITEON LITE-ON TECHNOLOGY CORPORATION

Property of Lite-On Only

PIN CONNECTION

No	CONNECTION				
1	CATHODE E (DIGIT 1)				
2	CATHODE D (DIGIT 1)				
3	CATHODE C (DIGIT 1)				
4	CATHODE D.P. (DIGIT 1)				
5	CATHODE E (DIGIT 2)				
6	CATHODE D (DIGIT 2)				
7	CATHODE G (DIGIT 2)				
8	CATHODE C (DIGIT 2)				
9	CATHODE D.P. (DIGIT 2)				
10	CATHODE B (DIGIT 2)				
11	CATHODE A (DIGIT 2)				
12	CATHODE F (DIGIT 2)				
13	COMMON ANODE (DIGIT 2)				
14	COMMON ANODE (DIGIT 1)				
15	CATHODE B (DIGIT 1)				
16	CATHODE A (DIGIT 1)				
17	CATHODE G (DIGIT 1)				
18	CATHODE F (DIGIT 1)				

PART NO.: LTD-5721AJS PAGE: 3 of 5



LITE-ON TECHNOLOGY CORPORATION

Property of Lite-On Only

ABSOLUTE MAXIMUM RATING AT TA=25°C

PARAMETER	MAXIMUM RATING	UNIT				
Power Dissipation Per Segment	40	mW				
Peak Forward Current Per Segment	60	mA				
(1/10 Duty Cycle, 0.1ms Pulse Width)						
Continuous Forward Current Per segment	25	mA				
Derating Linear From 25°C Per Segment	0.33	mA/ ⁰ C				
Reverse Voltage Per Segment	5	V				
Operating Temperature Range	-35°C to +85°C					
Storage Temperature Range	-35° C to $+85^{\circ}$ C					
Solder Temperature 1/16 inch Below Seating Plane for 3 Seconds at 260°C						

ELECTRICAL / OPTICAL CHARACTERISTICS AT TA=25°C

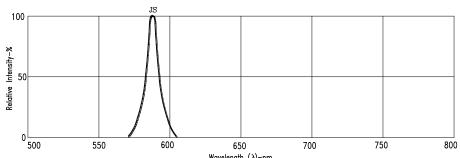
PARAMETER	SYMBOL	MIN.	TYP.	MAX.	UNIT	TEST CONDITION
Average Luminous Intensity	Iv	320	700		μcd	I _F =1mA
Peak Emission Wavelength	λp		588		nm	I _F =20mA
Spectral Line Half-Width	Δλ		15		nm	I _F =20mA
Dominant Wavelength	λd		587		nm	I _F =20mA
Forward Voltage. Per Segment	V _F		2.05	2.6	V	I _F =20mA
Reverse Current, Per Segment	I_R			100	μΑ	V _R =5V
Luminous Intensity Matching Ratio	Iv-m			2:1		I _F =1mA

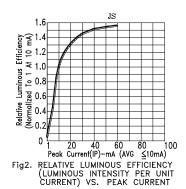
Note: Luminous intensity is measured with a light sensor and filter combination that approximates the CIE (Commision Internationale De L'Eclairage) eye-response curve.

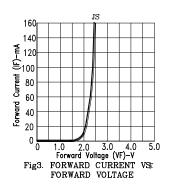
PART NO.: LTD-5721AJS PAGE: 4 of 5

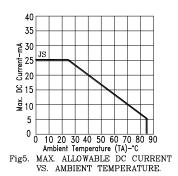
TYPIGSAL ELECTRICAL / OPTICAL CHARACTERISTIC CURVES

(25°C Ambient Temperature Unless Otherwise Noted)









(¥ 3.5 ⊕ 3 zed To 1 At 10 mA) 2.2 5 2 5 1.2 L 1.5 V0 5 10 15 20 25 30
Forward Current (IF)-mA
Fig4. RELATIVE LUMINOUS INTENSITY
VS. FORWARD CURRENT

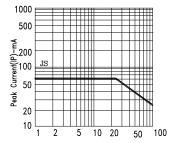


Fig6. MAX. PEAK CURRENT VS. DUTY CYCLE % (REFRESH RATE 1KHz)

NOTE: JS=AlInGaP YELLOW

PAGE: PART NO.: LTD-5721AJS 5 of 5