



Spec No.: DS30-2001-211Effective Date: 03/28/2002

Revision: -

LITE-ON DCC

RELEASE

BNS-OD-FC001/A4

LITEON

LITE-ON ELECTRONICS, INC.

Property of Lite-On Only

FEATURES

- *0.28 inch (7 mm) DIGIT HEIGHT.
- *CONTINUOUS UNIFORM SEGMENTS.
- *LOW POWER REQUIREMENT.
- *EXCELLENT CHARACTERS APPEARANCE.
- *HIGH BRIGHTNESS & HIGH CONTRAST.
- *WIDE VIEWING ANGLE.
- * SOLID STATE RELIABILITY.
- *CATEGORIZED FOR LUMINOUS INTENSITY.

DESCRIPTION

The LTD-2601JD is a 0.28 inch (7 mm) digit height dual digit seven-segment display. This device utilizes AlInGaP hyper red LED chips, which are made from AlInGaP on a non-transparent GaAs substrate, and has a gray face and white segments.

DEVICE

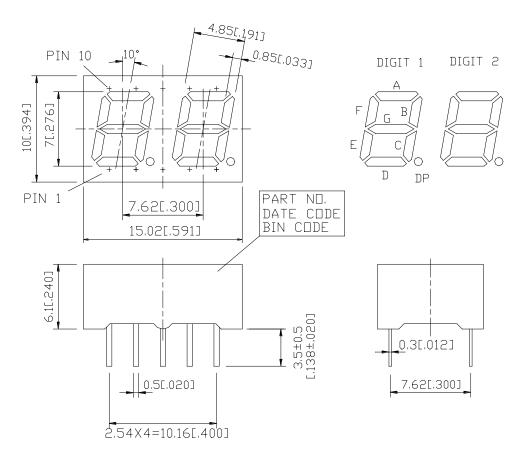
PART NO.	DESCRIPTION			
AlInGaP HYPER RED	Duplex Common Anode			
LTD-2601JD	Rt. Hand Decimal			

PART NO.: LTD-2601JD PAGE: 1 of 5

LITE-ON ELECTRONICS, INC.

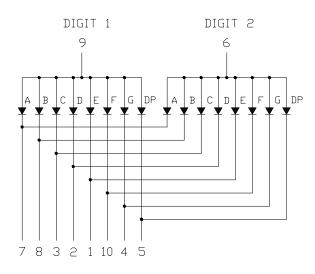
Property of Lite-On Only

PACKAGE DIMENSIONS



NOTES: All dimensions are in millimeters. Tolerances are ± 0.25 mm (0.01") unless otherwise noted.

INTERNAL CIRCUIT DIAGRAM



PART NO.: LTD-2601JD PAGE: 2 of 5

LITEON LITE-ON ELECTRONICS, INC.

Property of Lite-On Only

PIN CONNECTION

NO.	CONNECTION				
1	CATHODE E				
2	CATHODE D				
3	CATHODE C				
4	CATHODE G				
5	CATHODE D.P.				
6	COMMON ANODE (DIGIT 2)				
7	CATHODE A				
8	CATHODE B				
9	COMMON ANODE (DIGIT 1)				
10	CATHODE F				

PART NO.: LTD-2601JD PAGE: 3 of 5



LITEON LITE-ON ELECTRONICS, INC.

Property of Lite-On Only

ABSOLUTE MAXIMUM RATING AT Ta=25°C

PARAMETER	MAXIMUM RATING	UNIT			
Power Dissipation Per Segment	70	mW			
Peak Forward Current Per Segment	90	mA			
Continuous Forward Current Per Segment	25	mA			
Derating Linear From 25°C Per Segment	0.33	mA/°C			
Reverse Voltage Per Segment	5	V			
Operating Temperature Range	-35°C to +85°C				
Storage Temperature Range	-35°C to +85°C				
Solder Temperature: max 260°C for max 3sec at 1.6mm below seating plane.					

ELECTRICAL / OPTICAL CHARACTERISTICS AT Ta=25°C

PARAMETER	SYMBOL	MIN.	TYP.	MAX.	UNIT	TEST CONDITION
Average Luminous Intensity	Iv	200	600		μcd	I _F =1mA
Peak Emission Wavelength	λр		650		nm	I _F =20mA
Spectral Line Half-Width	Δλ		20		nm	I _F =20mA
Dominant Wavelength	λd		639		nm	I _F =20mA
Forward Voltage Per Segment	VF		2.1	2.6	V	I _F =20mA
Reverse Current Per Segment	Ir			100	μΑ	V _R =5V
Luminous Intensity Matching Ratio	Iv-m			2:1		I _F =1mA

Note: Luminous intensity is measured with a light sensor and filter combination that approximates the CIE (Commision Internationale De L'Eclairage) eye-response curve.

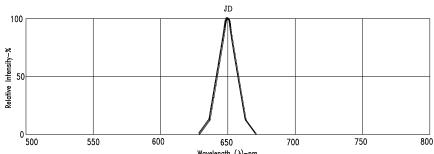
PART NO.: LTD-2601JD PAGE: 4 of 5

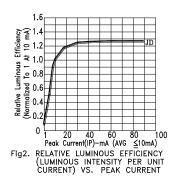
LITE-ON ELECTRONICS, INC.

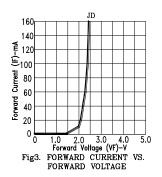
Property of Lite-On Only

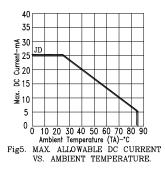
TYPICAL ELECTRICAL / OPTICAL CHARACTERISTIC CURVES

(25°C Ambient Temperature Unless Otherwise Noted)









4

(YE 3.5

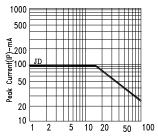


Fig6. MAX. PEAK CURRENT VS.
DUTY CYCLE %
(REFRESH RATE 1KHz)

NOTE : JD=AlInGaP HYPER RED

PART NO.: LTD-2601JD PAGE: 5 of 5