



Spec No.: DS30-2001-321 Effective Date: 05/07/2002

Revision: -

LITE-ON DCC

RELEASE

BNS-OD-FC001/A4

LITEON

LITE-ON ELECTRONICS, INC.

Property of Lite-on Only

FEATURES

- *0.4-INCH (10.0-mm) DIGIT HEIGHT.
- *CONTINUOUS UNIFORM SEGMENTS.
- *LOW POWER REQUIREMENT.
- *EXCELLENT CHARACTERS APPEARANCE.
- *HIGH BRIGHTNESS & HIGH CONTRAST.
- *WIDE VIEWING ANGLE.
- * SOLID STATE RELIABILITY.
- *CATEGORIZED FOR LUMINOUS INTENSITY.

DESCRIPTION

The LTD-4708JF is a 0.4-inch (10.0-mm) digit height dual digit seven-segment display. This device utilizes AlInGaP Yellow Orange LED chips, which are made from AlInGaP on a non-transparent GaAs substrate, and has a gray face and white segments.

DEVICE

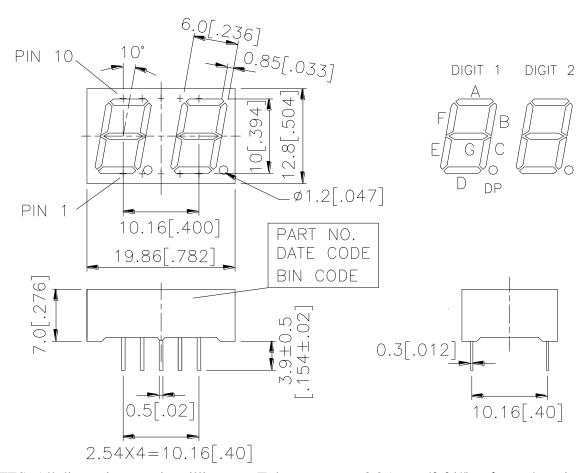
PART NO.	DESCRIPTION			
AlInGaP Yellow Orange	Duplex Common Cathode			
LTD-4708JF	Rt. Hand Decimal			

PART NO.: LTD-4708JF PAGE: 1 of 5

LITEON LITE-ON ELECTRONICS, INC.

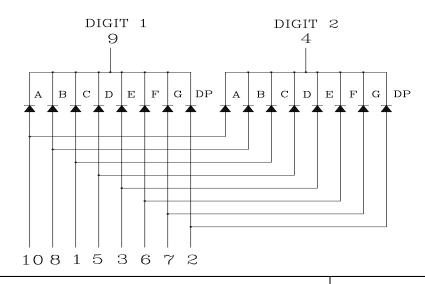
Property of Lite-on Only

PACKAGE DIMENSIONS



NOTES: All dimensions are in millimeters. Tolerances are ± 0.25-mm (0.01") unless otherwise noted.

INTERNAL CIRCUIT DIAGRAM



PART NO.: LTD-4708JF PAGE: 2 of 5

LITEON LITE-ON ELECTRONICS, INC.

Property of Lite-on Only

PIN CONNECTION

No.	CONNECTION				
1	ANODE C				
2	ANODE D.P.				
3	ANODE E				
4	COMMON CATHODE (DIGIT 2)				
5	ANODE D				
6	ANODE F				
7	ANODE G				
8	ANODE B				
9	COMMON CATHODE (DIGIT 1)				
10	ANODE A				

PAGE: PART NO.: LTD-4708JF 3 of 5



LITEON LITE-ON ELECTRONICS, INC.

Property of Lite-on Only

ABSOLUTE MAXIMUM RATING AT Ta=25°C

PARAMETER	MAXIMUM RATING	UNIT			
Power Dissipation Per Segment	70	mW			
Peak Forward Current Per Segment (1/10 Duty Cycle, 0.1ms Pulse Width)	60	mA			
Continuous Forward Current Per Segment	25	mA			
Derating Linear From 25 ⁰ C Per Segment	0.33	mA/ ⁰ C			
Reverse Voltage Per Segment	5	V			
Operating Temperature Range	-35° C to $+85^{\circ}$ C				
Storage Temperature Range	-35° C to $+85^{\circ}$ C				
Solder Temperature 1/16 inch Below Seating Plane for 3 Seconds at 260 ^o C					

ELECTRICAL / OPTICAL CHARACTERISTICS AT Ta=25°C

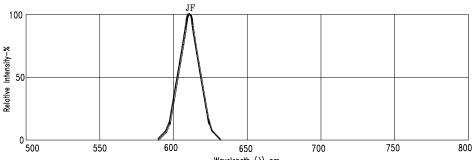
PARAMETER	SYMBOL	MIN.	TYP.	MAX.	UNIT	TEST CONDITION
Average Luminous Intensity	Iv	320	850		μcd	I _F =1mA
Peak Emission Wavelength	λρ		611		nm	I _F =20mA
Spectral Line Half-Width	Δλ		17		nm	I _F =20mA
Dominant Wavelength	λd		605		nm	I _F =20mA
Forward Voltage Per Segment	V_{F}		2.05	2.6	V	I _F =1mA
Reverse Current Per Segment	IR			100	μΑ	V _R =5V
Luminous Intensity Matching Ratio	Iv-m			2:1		I _F =1mA

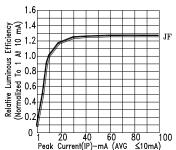
Note: Luminous intensity is measured with a light sensor and filter combination that approximates the CIE (Commision Internationale De L'Eclariage) eye-response curve.

PAGE: PART NO.: LTD-4708JF 4 of 5

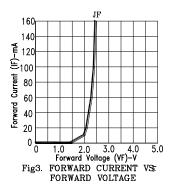
TYPICAL ELECTRICAL / OPTICAL CHARACTERISTIC CURVES

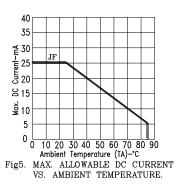
(25°C Ambient Temperature Unless Otherwise Noted)





~ 1 20 40 60 80 100 Peak Current(IP)—mA (AVG ≦10mA) Fig2. RELATIVE LUMINOUS EFFICIENCY (LUMINOUS INTENSITY PER UNIT CURRENT) VS. PEAK CURRENT





4 Aisuatul Storium 1 Aisuatul St

Fig4. RELATIVE LUMINOUS INTENSITY
VS. FORWARD CURRENT

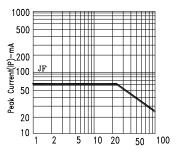


Fig6. MAX. PEAK CURRENT VS.
DUTY CYCLE %
(REFRESH RATE 1KHz)

NOTE : JF=AlInGaP YELLOW ORANGE

PART NO.: LTD-4708JF PAGE: 5 of 5