



Spec No.: DS30-2001-407Effective Date: 11/17/2001

Revision: -

LITE-ON DCC

RELEASE

BNS-OD-FC001/A4

LITEON

LITE-ON ELECTRONICS, INC.

Property of Lite-On Only

FEATURES

- *0.3 inch (7.62 mm) DIGIT HEIGHT.
- *CONTINUOUS UNIFORM SEGMENTS.
- *LOW POWER REQUIREMENT.
- *EXCELLENT CHARACTERS APPEARANCE.
- *HIGH BRIGHTNESS & HIGH CONTRAST.
- *WIDE VIEWING ANGLE.
- * SOLID STATE RELIABILITY.
- *CATEGORIZED FOR LUMINOUS INTENSITY.

DESCRIPTION

The LTD-323JS is a 0.3 inch (7.62 mm) digit height display. This device utilizes AlInGaP Yellow LED chips, which are made from AlInGaP on a non-transparent GaAs substrate, and has a black face and white segments.

DEVICE

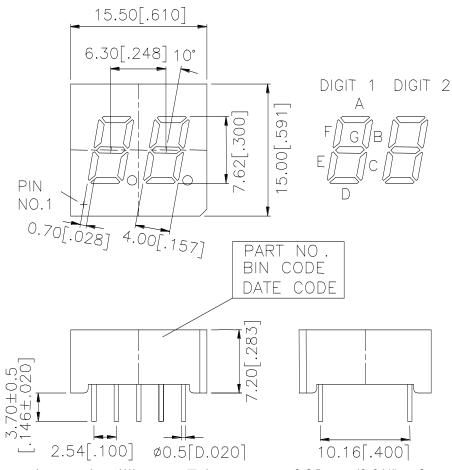
PART NO.	DESCRIPTION		
AlInGaP Yellow			
LTD-323JS	Duplex Common Anode		

PART NO.: LTD-323JS PAGE: 1 of 5

LITE-ON ELECTRONICS, INC.

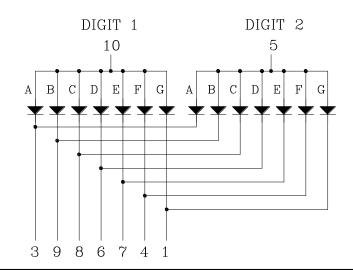
Property of Lite-On Only

PACKAGE DIMENSIONS



NOTES: All dimensions are in millimeters. Tolerances are ± 0.25 mm (0.01") unless otherwise noted.

INTERNAL CIRCUIT DIAGRAM



PART NO.: LTD-323JS PAGE: 2 of 5

LITEON LITE-ON ELECTRONICS, INC.

Property of Lite-On Only

PIN CONNECTION

No	CONNECTION					
1	CATHODE G					
2	NO PIN					
3	CATHODE A					
4	CATHODE F					
5	COMMON ANODE (DIGIT 2)					
6	CATHODE D					
7	CATHODE E					
8	CATHODE C					
9	CATHODE B					
10	COMMON ANODE (DIGIT 1)					

PART NO.: LTD-323JS PAGE: 3 of 5



LITEON LITE-ON ELECTRONICS, INC.

Property of Lite-On Only

ABSOLUTE MAXIMUM RATING AT Ta=25°C

PARAMETER	MAXIMUM RATING	UNIT			
Power Dissipation Per Segment	70	mW			
Peak Forward Current Per Segment (1/10 Duty Cycle, 0.1ms Pulse Width)	60	mA			
Continuous Forward Current Per Segment	25	mA			
Derating Linear From 25°C Per Segment	0.33	mA/°C			
Reverse Voltage Per Segment	5	V			
Operating Temperature Range	-35°C to +85°C				
Storage Temperature Range	-35°C to +85°C				
Solder Temperature: max 260°C for max 3sec at 1.6mm below seating plane.					

ELECTRICAL / OPTICAL CHARACTERISTICS AT Ta=25°C

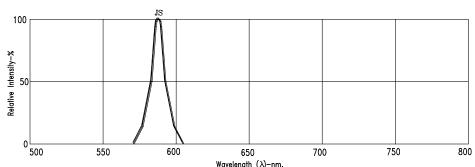
PARAMETER	SYMBOL	MIN.	TYP.	MAX.	UNIT	TEST CONDITION
Average Luminous Intensity	Iv	320	800		μcd	I _F =1mA
Peak Emission Wavelength	λр		588		nm	I _F =20mA
Spectral Line Half-Width	Δλ		15		nm	I _F =20mA
Dominant Wavelength	λd		587		nm	I _F =20mA
Forward Voltage Per Segment	VF		2.05	2.6	V	I _F =20mA
Reverse Current Per Segment	Ir			100	μΑ	V _R =5V
Luminous Intensity Matching Ratio	Iv-m			2:1		I _F =1mA

Note: Luminous intensity is measured with a light sensor and filter combination that approximates the CIE (Commision Internationale De L'Eclairage) eye-response curve.

PART NO.: LTD-323JS PAGE: 4 of 5

TYPICAL ELECTRICAL / OPTICAL CHARACTERISTIC CURVES

(25°C Ambient Temperature Unless Otherwise Noted)



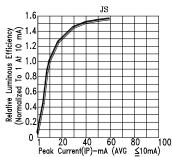
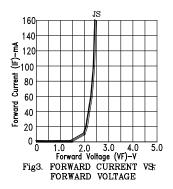
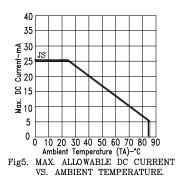


Fig2. RELATIVE LUMINOUS EFFICIENCY (LUMINOUS INTENSITY PER UNIT CURRENT) VS. PEAK CURRENT





remailized To 1 At 10 mA) $_{
m JS}$ 10 15 20 25 Forward Current (IF)-mA

Fig4. RELATIVE LUMINOUS INTENSITY VS. FORWARD CURRENT

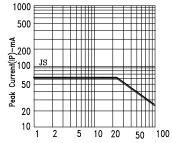


Fig6. MAX. PEAK CURRENT VS. DUTY CYCLE % (REFRESH RATE 1KHz)

NOTE : JS=AlInGaP YELLOW

PART NO.: LTD-323JS PAGE: 5 of 5