



**Spec No.: DS30-2001-410** Effective Date: 11/17/2001

Revision: -

**LITE-ON DCC** 

**RELEASE** 

BNS-OD-FC001/A4

# LITEON LITE-ON ELECTRONICS, INC.

## Property of Lite-On Only

#### **FEATURES**

- \*0.3 inch (7.62 mm) DIGIT HEIGHT.
- \*CONTINUOUS UNIFORM SEGMENTS.
- \*LOW POWER REQUIREMENT.
- \*EXCELLENT CHARACTERS APPEARANCE.
- \*HIGH BRIGHTNESS & HIGH CONTRAST.
- \*WIDE VIEWING ANGLE.
- \* SOLID STATE RELIABILITY.
- \*CATEGORIZED FOR LUMINOUS INTENSITY.

#### **DESCRIPTION**

The LTD-323JF is a 0.3 inch (7.62 mm) digit height display. This device utilizes AlInGaP Yellow Orange LED chips, which are made from AlInGaP on a non-transparent GaAs substrate, and has a black face and white segments.

#### **DEVICE**

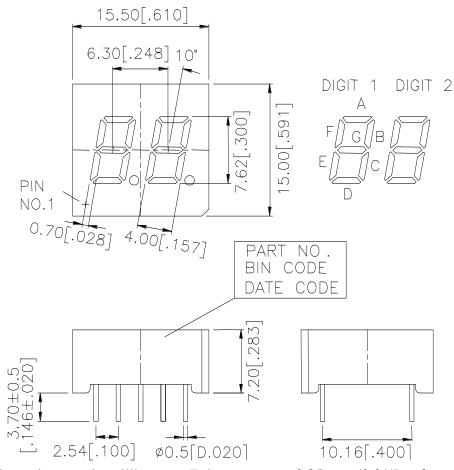
PART NO.	DESCRIPTION		
AlInGaP Yellow Orange			
LTD-323JF	Duplex Common Anode		

PAGE: PART NO.: LTD-323JF 1 of 5

## LITE-ON ELECTRONICS, INC.

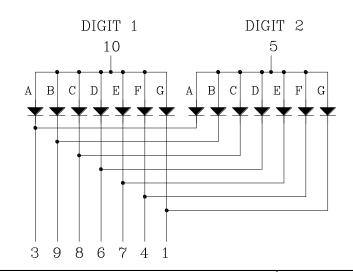
Property of Lite-On Only

#### PACKAGE DIMENSIONS



NOTES: All dimensions are in millimeters. Tolerances are ± 0.25 mm (0.01") unless otherwise noted.

#### INTERNAL CIRCUIT DIAGRAM



PART NO.: LTD-323JF PAGE: 2 of 5

# LITEON LITE-ON ELECTRONICS, INC.

**Property of Lite-On Only** 

#### PIN CONNECTION

No	CONNECTION				
1	CATHODE G				
2	NO PIN				
3	CATHODE A				
4	CATHODE F				
5	COMMON ANODE (DIGIT 2)				
6	CATHODE D				
7	CATHODE E				
8	CATHODE C				
9	CATHODE B				
10	COMMON ANODE (DIGIT 1)				

PAGE: PART NO.: LTD-323JF 3 of 5



# LITEON LITE-ON ELECTRONICS, INC.

Property of Lite-On Only

#### ABSOLUTE MAXIMUM RATING AT Ta=25°C

PARAMETER	MAXIMUM RATING	UNIT			
Power Dissipation Per Segment	70	mW			
Peak Forward Current Per Segment (1/10 Duty Cycle, 0.1ms Pulse Width)	60	mA			
Continuous Forward Current Per Segment	25	mA			
Derating Linear From 25°C Per Segment	0.33	mA/°C			
Reverse Voltage Per Segment	5	V			
Operating Temperature Range	$-35^{\circ}\text{C}$ to $+85^{\circ}\text{C}$				
Storage Temperature Range	-35°C to +85°C				
Solder Temperature: max 260°C for max 3sec at 1.6mm below seating plane.					

### ELECTRICAL / OPTICAL CHARACTERISTICS AT Ta=25°C

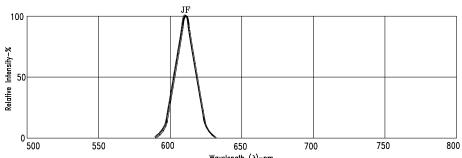
PARAMETER	SYMBOL	MIN.	TYP.	MAX.	UNIT	TEST CONDITION
Average Luminous Intensity	Iv	320	800		μcd	I <sub>F</sub> =1mA
Peak Emission Wavelength	λр		611		nm	I <sub>F</sub> =20mA
Spectral Line Half-Width	Δλ		17		nm	I <sub>F</sub> =20mA
Dominant Wavelength	λd		605		nm	I <sub>F</sub> =20mA
Forward Voltage Per Segment	VF		2.05	2.6	V	I <sub>F</sub> =20mA
Reverse Current Per Segment	Ir			100	μΑ	V <sub>R</sub> =5V
Luminous Intensity Matching Ratio	Iv-m			2:1		I <sub>F</sub> =1mA

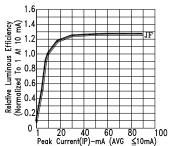
Note: Luminous intensity is measured with a light sensor and filter combination that approximates the CIE (Commision Internationale De L'Eclairage) eye-response curve.

PART NO.: LTD-323JF PAGE: 4 of 5

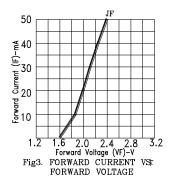
#### TYPICAL ELECTRICAL / OPTICAL CHARACTERISTIC CURVES

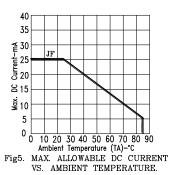
(25°C Ambient Temperature Unless Otherwise Noted)





0 1 20 40 60 80 100
Peak Current(IP)-mA (AVG ≤10mA)
Fig2. RELATIVE LUMINOUS EFFICIENCY
(LUMINOUS INTENSITY PER UNIT
CURRENT) VS. PEAK CURRENT





JF — ₹ 2.5 — \_ 2 0 5 10 15 20 25 30 Forward Current (IF)-mA Fig4. RELATIVE LUMINOUS INTENSITY

VS. FORWARD CURRENT

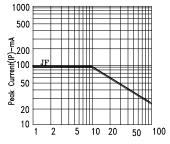


Fig6. MAX. PEAK CURRENT VS. DUTY CYCLE % (REFRESH RATE 1KHz)

NOTE: JF=AlInGaP YELLOW ORANGE

PAGE: PART NO.: LTD-323JF 5 of 5